

# Take a Universal Design for Learning (UDL) approach

A suggestion for implementing the strategy 'Reduce barriers to learning' from the Guide:

Technology tools for learning

**Includes:** Benefits of UDL

Three UDL principles

Plan using UDL

Consider potential barriers

Make tools available to all

Useful resources

From

Guide: Technology tools for learning Strategy: Reduce barriers to learning

Suggestion: Take a Universal Design for Learning (UDL) approach

Date

26 April 2024

Link

inclusive.tki.org.nz/guides/technology-tools-for-learning/take-a-udl-approach

## **Benefits of UDL**

UDL is an approach to designing learning that is accessible for all learners.

Taking a UDL approach ensures that learners:

- have the tools and supports that work for them
- have equitable access to learning opportunities
- are provided with flexible options rather than a one-size-fits-all approach
- are able to adjust the content to suit their learning needs.

From

Guide: Technology tools for learning Strategy: Reduce barriers to learning

Suggestion: Take a Universal Design for Learning (UDL) approach

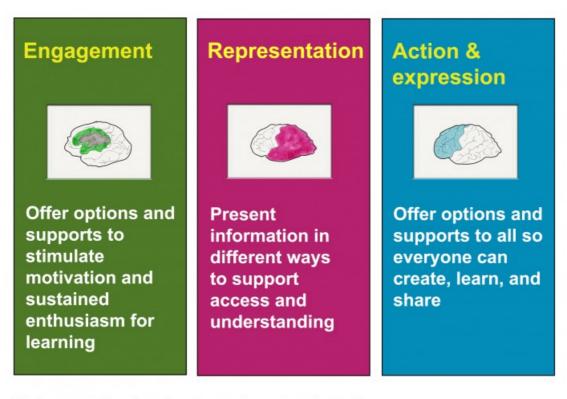
Date

26 April 2024

Link

inclusive.tki.org.nz/guides/technology-tools-for-learning/take-a-udl-approach

## Three UDL principles



#### Universal Design for Learning: 3 principles

Source:

Adapted from CAST http://udlguidelines.cast.org

View full image (1.7 MB)

From

Guide: Technology tools for learning Strategy: Reduce barriers to learning

Suggestion: Take a Universal Design for Learning (UDL) approach

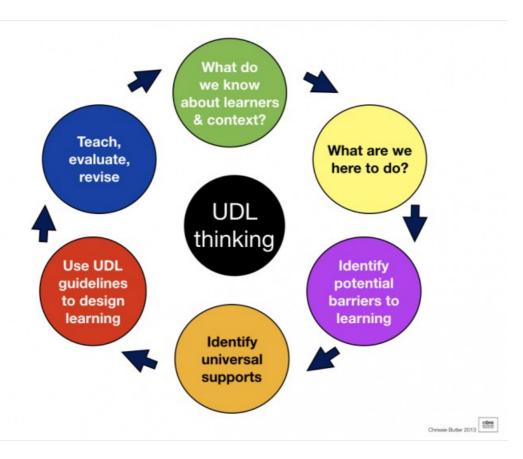
Date

26 April 2024

Link

inclusive.tki.org.nz/guides/technology-tools-for-learning/take-a-udl-approach

# Plan using UDL



Source:

CORE Education https://core-ed.org/

View full image (288 KB)

From

Guide: Technology tools for learning Strategy: Reduce barriers to learning

Suggestion: Take a Universal Design for Learning (UDL) approach

Date

26 April 2024

Link

inclusive.tki.org.nz/guides/technology-tools-for-learning/take-a-udl-approach

# **Consider potential barriers**

Barriers are often created when we offer single, inflexible approaches.

Consider these examples of barriers. How could you use technologies or offer a range of approaches to remove these barriers?

Knowledge of learner	Design choice	Potential barrier
Low vision	Paperback book	Text cannot be enlarged
Decodes text slowly	15 minute time frame for multiple choice text	Insufficient time to complete test
Uses a wheelchair	Class presentation on the school stage	Steep flight of steps up to the stage
Hard of hearing	Videos without closed captions	Unable to access content

From

Guide: Technology tools for learning Strategy: Reduce barriers to learning

Suggestion: Take a Universal Design for Learning (UDL) approach

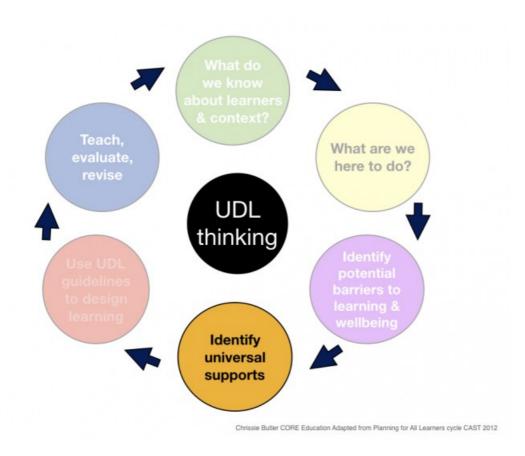
Date

26 April 2024

Link

inclusive.tki.org.nz/guides/technology-tools-for-learning/take-a-udl-approach

## Make tools available to all



Source:

CORE

CORE Education https://core-ed.org/

View full image (229 KB)

From

Guide: Technology tools for learning Strategy: Reduce barriers to learning

Suggestion: Take a Universal Design for Learning (UDL) approach

Date

26 April 2024

Link

inclusive.tki.org.nz/guides/technology-tools-for-learning/take-a-udl-approach

### **Useful resources**



#### **Ending Streaming in Aotearoa**

Read time: 20 min

Publisher: Tokona Te Raki | Māori Futures Collective

**Visit website** 



#### UDL and the learning brain

Read time: 5 min

A rationale for UDL based on findings from neuroscience.

Publisher: CAST

**Visit website** 

This information was downloaded/printed from the Ministry of Education's website "Inclusive Education". Except where otherwise noted it is Crown Copyright 2018

Information on the Inclusive Education website is regularly updated so we recommend you check the website version of this information to ensure it remains current.